

Project Name:	
Location:	
Item #:	Qty:
Model:	

BOTTOM MOUNT REACH-IN FREEZERS

MODEL:

MXSF-23FDHC MXSF-49FDHC





ELECTRIC -

115V / 60Hz / 1Ph (230V / 50-60Hz / 1Ph is available as an option) 6' (2m) NEMA 5-15P cord set included



NEMA 5-15P

3RD PARTY APPROVALS











Certified to ANSI NSF 7

Certified to ANSI UL 471

Meets EPA Directives DOE 2017 Compliant Zero Ozone Depletion Potential

MAXX COLD WARRANTY (USA / CANADA) -

Contact Maxx Cold for warranty statement at TechnicalServices@TheLegacyCompanies.com or 877.368.2797 Maxx Cold reach-in freezers are constructed from stainless steel, engineered with digital controls and polyurethane insulation for optimal temperature control and easy maintenance. Available in 1 and 2 door configurations, each model features recessed handles, door locks and PE coated wire shelving with storage space for full size sheet pans.

FEATURES AND CONSTRUCTION -

- Stainless steel exterior and powder coated aluminum interior
- Heavy-duty self-closing doors with full-length handles
- Extra thick environmentally safe, CFC-free polyurethane foam insulation
- Interior lighting and cooling air fans are controlled by an automatic on-off door switch
- Door locks and password protected solid state digital temperature controls for security
- Programmable automatic defrost system keeps the unit at peak operating condition and prevents evaporator icing
- Forced-air system delivers effective air circulation and rapid temperature recovery
- 2.75" diameter swivel casters (2 with brakes) come standard
- Height allows the unit to pass through an 80" high doorway
- Integral condensate evaporator eliminates need for a floor drain connection
- Self contained heavy-duty forced air refrigeration system for even temperature regulation
- Heavy-duty cam rise self-closing hinges open to almost 180°
- Three (3) heavy-duty corrosion-resistant poly-coated shelves per door, with adjustable mounting clips
- Bottom mount utility compartment delivers easy service access

TEMPERATURE —

Holding temperature-10°F to 10°F (-24°C to -12°C)

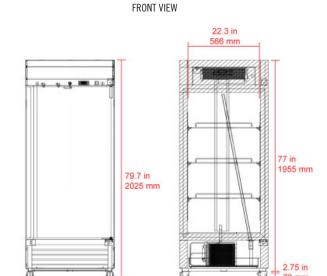
- Comes factory set to -4°F (-20°C)
- Open door alert, beeps when door has been left open or ajar
- Large digital display can show the internal temperature in either Fahrenheit (F°) or Celsius (C°)
- Thermal regulation is maintained within a range of +/- 3°F
- Oversized refrigeration system provides excellent performance with minimal operator attention

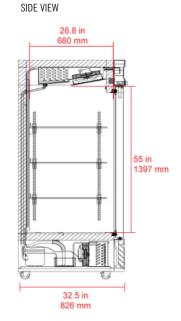


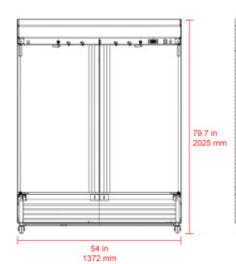
MXSF-23FDHC

MXSF-49FDHC

BOTTOM MOUNT REACH-IN FREEZERS

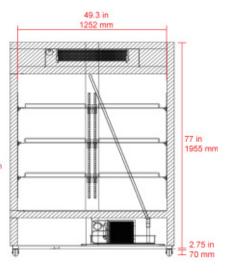


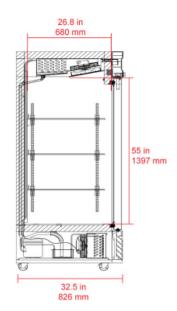




27 in

686 mm





MODEL	EXTERNAL Dimensions	INTERNAL Dimensions	NET Capacity	HOLDING Temperature Range	AMP Draw	НР	UNIT WEIGHT	REFRIGERANT	DOORS / Shelves	ELECTRICAL
MXSF-23FDHC	27" x 32.5" x 79.7" (686 x 825 x 2025 mm)	22.3" x 26.8" x 55" (566 x 680 x 1397 mm)	19.3 Cu Ft (547 L)	-10°F to 10°F (-24°C to -12°C)	3.5A	5/8	310 lbs (141 kg)	R-290a	1/3	115V / 60Hz / 1Ph
MXSF-49FDHC	54.1" x 32.5" x 79.7" (1372 x 825 x 2025 mm)	49.3" x 26.8" x 55" (1252 x 680 x 1397 mm)	42.9 Cu Ft (1215 L)	-10°F to 10°F (-24°C to -12°C)	8.2A	1	460 lbs (209 kg)	R-290a	2/6	115V / 60Hz / 1Ph

INSTALLATION

• For best performance, a space of at least 2" on all sides of the unit is recommended to ensure proper air circulation