Structural Concepts[®]

GHPF 52"H Dry Self-Service Case

(Lengths do not include 1-1/8" end panels)

GHPF452LB
GHPF552LB
GHPF652LB
GHPF652LB
GHPF852LB
GHPF852LB
GHPF852LB
GHPF852LB
GHPF852LB

Included

- Flat swing-out front glass
- LED top & shelf lights
- Non-refrigerated for ambient display
- One year parts & labor warranty
- Stainless steel rear exterior



Specify	Standard Features	Additional Options				
EXTERIOR COLOR	Laminated (non-premium) Confirm					
	pattern/grain direction					
INTERIOR COLOR	Black					
LOWER FRONT PANEL COLOR	Black powder coated	Stainless steel				
TRIM COLOR	• Black					
BASE	Rail system for shims					
BUMPER FRONT	1" Boston bumper (specify color)	1" Stainless steel plate rail bumper				
END PANELS	None (specify per line-up)	• End bumper (LH / RH)				
		Full w/stainless steel interior (LH / RH)				
UPPER REAR	Solid back panel	Reflective glass rear sliding doors				
PRICE TAG MOLDING	• None	1" Price tag molding (black or silver)				
		Universal price tag molding (clear w/ open top)				
SHELVING	Wire rack shelves (3)	Wire rack shelves (4)				
LIGHTS	LED 3500K w/ frosted lens	• LED 4000K w/ frosted lens				
ELECTRICAL CONNECT	Electrical leads					
MISCELLANEOUS		• 2"H Black wire baskets				
		4"H Black wire baskets				
		• 9"X 26" Trays				
		Front glass lock				
		Rear door lock				

Fusion

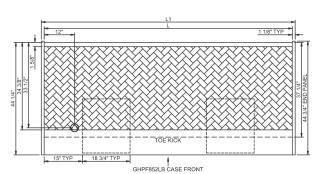
GHPF 52"H Dry Self-Service Case

Structural Concepts®

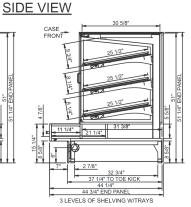
Intended Environment: Type I - Designed to operate in ambient conditions of 75°F with 55% relative humidity unless noted otherwise in system information below.							
Zone	Intended Product To Be Displayed	Warmest Avg Prod Temp ° F					
1	Packaged / unpackaged non-refrigerated products	Ambient					

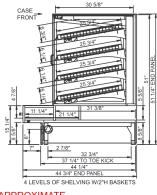
PLAN VIEW

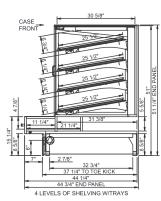
GHPF452LB, GHPF552LB, GHPF652LB CASE FRONT



3 LEVELS OF SHELVING W/4"H BASKETS







NOTE: ALL DIMENSIONS APPROXIMATE

ELECTRICAL JUNCTION BOX (SUPPLIED WITH 6" LEADS OR POWER CORD). LOCATION OF DRAIN TUBE FOR REMOTE REF. ONLY (SUPPLIED WITH 3/4" OR 11/2" PVC TUBE).

REFRIGERATION LINE CONNECTION.

REMOTE FLOOR SINK & UTILITIES ACCESS AREA.

SELF-CONTAINED CASE SERVICE ACCESS AREA.

DRY CASE SERVICE ACCESS AREA.

	- 100 - 101 - 111 - 111 1100 101 - 111 1100 101 - 101 1100 101 - 101 1100 101 - 101 1100 101 - 101 1100 101 - 101 1100 101 - 101 1100 101 - 101 1100 101 - 101 1100 101 - 101 1100 101 - 101 1100 101 - 101 1100 101 - 101 1100 101 - 101 1100 101 - 101 1100 101 - 101 1100 101 - 101 1100 101 - 101 1100 101 - 101 1100 101 - 101 1100 101 - 101 1100 101 - 101 1100 101 - 101 1100 101 - 101 1100 101 - 101 1100 101 - 101 1100 101 - 101 1100 101 - 101 1100 101 - 101 1100 101 - 101 1100 101 - 101 1100 101 - 101 1100 101 - 101 1100 101 - 101 1100 101 - 101 1100 101 - 101 1100 101 - 101 1100 101 - 101 1100 101 - 101 1100 101 - 101 1100 101 - 101 1100 101 - 101 1100 101 - 101 1100 101 - 101 1100 101 - 101 1100 101 - 101 1100 101 - 101 1100 101 - 101 1100 101 - 101 1100 101 - 101 1100 101 - 101 1100 101 - 101 1100 101 - 101 1100 101 - 101 1100 101 - 101 1100 101 - 101 1100 101 - 101 1100 101 - 101 1100 101 - 101 1100 101 - 101 - 101 - 101 - 101 - 101 - 101 - 101 - 101 101 - 101 101 101 101 101 101 101 101 101 101 101 101 101 101 101 101 101 101 101 101 101 101 101 101 101 101 101 101 101 101 101 101 101 101 101 101 101 101 101 101 101 101 101 101 101 101 101 101 101 101 101 101 101 101 101 101 101 101 101 101 101 101 101 101 101 101 101 101 101 101 101 101 101 101 101 101 101 101 101 101 101 101 101 101 101 101 101 101 101 101 101 101 101 101 101 101 101 101 101 101 101 101 101 10															
Model Technical Specifications																
Model	L"	L1"	L2"	System Circu	it Volts		Phs	Freq	Amps	Watts	Wires	NEMA Plug	SST	Conv. Rack BTUH	Para. Rack RTUH	Est Wt
GHPF452LB	48.75	51.00	.00	Ambient/Lights (N/A)	Circuit #1	110-120	1	60	0.70	25	2+G	Leads Single	N/A	N/A	N/A	N/A
GHPF552LB	60.50	62.75	.00	Ambient/Lights (N/A)	Circuit #1	110-120	1	60	0.70	40	2+G	Leads Single	N/A	N/A	N/A	N/A
GHPF652LB	73.13	75.38	.00	Ambient/Lights (N/A)	Circuit #1	110-120	1	60	0.70	38	2+G	Leads Single	N/A	N/A	N/A	N/A
GHPF852LB	97.50	99.75	.00	Ambient/Lights (N/A)	Circuit #1	110-120	1	60	1.40	88	2+G	Leads Multiple	N/A	N/A	N/A	N/A

*** Does not include electric defrost on freezer models.

Regulatory Approvals:						
All Models	ETL Listed to UL 65					
	ETL Sanitation to NSF/ANSI 2					
WIERTEN WIERTEN						



DOE 2017

Important Notes:

- 1) ELECTRICAL NOTE: If GFCI is required, a GFCI breaker MUST be used in lieu of a GFCI receptacle.
- 2) 47" minimum door entry clearance required (without shipping skid).
- 3) Units must be shimmed during installation to ensure the unit is level and plumb.

▲ WARNING: This product can expose you to chemicals, including Urethane (Ethyl Carbamate), which are known to the State of California to cause cancer and birth defects or other reproductive harm. For more information go to www.P65Warnings.ca.gov.

Note: Information is subject to change at any time. Visit www.structuralconcepts.com for the most current specs.

21873632

Revised 4-13-2022