

- easyTouch user interface controls:
  - 10" TFT high-resolution glass touch display (capacitive)
  - Smooth-action, quick-reacting scrolling function
- Climate Management
- Advanced Closed System+ (ACS+), HumidityPro, Crisp&Tasty
- Quality Management
  - Airflow Management, BakePro, multi-point core temperature probe, preheat and cool-down function
- Production Management
  - Automatic cooking with Press&Go with up to 399 profiles
  - Integrated cookbook with 7 different categories
  - TrayTimer load management for different products simultaneously
  - TrayView load management for automatic cooking of different products using Press&Go
  - Favorites management
  - HACCP data storage
  - USB port
  - ecoCooking energy saving function
  - LT cooking (low-temperature cooking) / Delta-T cooking
  - Cook&Hold cooking and keeping food warm in a single process
  - Auto Start
  - Rethermalization+: versatile multi-mode rethermalization function

- Cleaning Scheduler
- HygieniCare:
- Hygienic Steam Function
- Hygienic handles
- SteamDisinfect
- Design:
- Triple-glazed right-hinged unit door with safety lock, sure-shut function, venting position, and LEDs for illuminating the cooking chamber
- $\circ$   $\;$  Steam generated by injecting water into the cooking chamber  $\;$
- Adjustable feet with adjustment range between 4 inches and 5 inches
- Multi-point core temperature probe
- Integrated recoil hand shower

Commercial combination oven with integral systems for limiting the emissions of grease-laden air. This product conforms to the ventless operation recommendations set forth by NFPA96 & UL 710B using EPA202 test method.



Phone 1-800-338-2204

www.convotherm.com



C4eT 10.10 ES-N



# **Options**

# Accessories

# Convotherm maxx pro

### easyTouch



Press m % 🗘

### 10.10

- .
- 11 slide rails
- Electric
- Injection/Spritzer **Right-hinged door**

# **Key Features**

- . Advanced Closed System+ (ACS+) with extra functions: Crisp&Tasty - 5 moisture-removal settings
  - 0 BakePro – 5 levels of traditional baking
  - HumidityPro 5 humidity settings
  - Controllable fan 5 speed settings
- easyTouch 10" TFT high-resolution glass touch display (capacitive)
- ConvoClean+ fully automatic cleaning system with eco, regular
  - and express modes with optional single-dose dispensing HygieniCare
- WiFi and Ethernet port (LAN)
- TriColor indicator ring indicates the current operating status
- Steam generated by injecting water into the cooking chamber
- LED illumination for cooking chamber
- Triple-glazed right-hinged unit door
- UL KNLZ listed for ventless operation, local codes prevail as in NFPA 96-1994 & UL 710B

# Options

- Triple-glazed disappearing door more space and added safety (see page 3)
- Quality Management:
  - ConvoSmoke built in food-smoking (HotSmoke)
  - ConvoGrill with grease management function 0
- Steam and vapor removal built-in condenser
- Corrections package
- Available in various voltages
- Sous-vide probe, external connection
- Core temperature probe, external connection (internal core probe standard)

# Accessories

- WiFi and ethernet (LAN) enabled to connect to network solution from Welbilt for updating and monitoring appliances from anywhere
- Signal Tower
- . Racks
- Banquet system (optionally as a package or individually): Plate rack, mobile shelf rack, transport trolley, thermal cover
- Stacking stands
- Equipment stands in various sizes and designs

### Accessories and services by partners

- ConvoVent 4 Kondensationshaube by Halton
- Cleaning chemicals for the fully automatic ConvoClean+ cleaning system (multiple-dose and single-dose dispensing)
- Water filtration and reverse osmosis systems and replacement filters
- Installation services available details in AutoQuotes availability may vary by region
- Cooking, baking, and roasting cookware

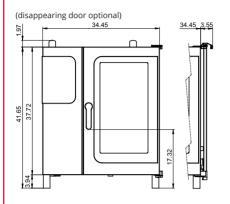


# **Dimensions** Weights

Views

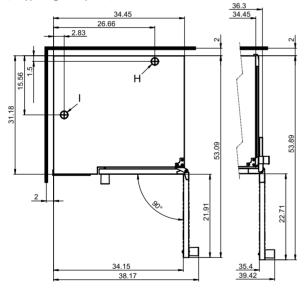
Connection points, bottom of unit

### Front view



# View from above with wall clearances

(disappearing door optional)

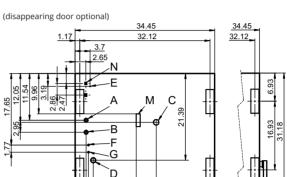


# Installation requirements

Max. absolute appliance inclination during operation*	max. 2° (3.5%)
Clearance from heat sources	min. 20 "
Recommended clearance for servicing on the left side of the unit	min. 20 "

\* Adjustable appliance feet as standard.

The combi oven must be easily accessible on three sides in order to ensure accessibility for cleaning. Alternatively, use a 6" foot, available upon request.



Water connection (for water injection) А

4.49

В Water connection (for cleaning, recoil hand shower)

20.0

- С Drain connection (2" I. D.)
- D Electrical connection

2.72 3.31

- Е Equipotential bonding
- F Rinse-aid connection
- G Cleaning-agent connection
- Air vent (2" I. D.) н
- I Dry air intake 2"
- Safety overflow 3.2" x 1" Μ
- Ethernet connection RJ45 Ν

# Dimensions and weights

Dimensions including packaging		
Width x height x depth	44.1" x 52.0"	x 37.8"
Weight		
Net weight without options* / accessories		269 lbs
Packaging weight		62 lbs

Тор***	20"
Left (see installation requirements)	2 "
Right (disappearing door pushed back)	5 "
Right (right-hinged door)	2 "
Rear	2 "
Safety clearances**	

\* Max. weight of options: 33 lbs.

\*\* Required for the unit to work properly.

\*\*\* Depends on the type of exhaust system and the ceiling's characteristics.



# Capacity

# **Electrical specifications**

# C4eT 10.10 ES-N

# Loading capacity

Max. number of food containers	
[Unit has 11 slide rails; rail spacing 2.68" max	.]
Steam table pans (12"x20"x1")	11
Steam table pans (12"x20"x2.5")	10
Wire shelves, half size (13"x20")	11
Sheet pans, half size (13"x18")	11
Frying baskets, half size (12"x20")	11
Plates (optional plate rack)	26
Max. loading weight	
Per combi oven	110 lbs
Per shelf level	33 lbs

# Electrical supply

208V 3PH 60Hz / 240V 3PH 60Hz *	
Rated power consumption	15.9 / 21.0 kW
Rated current	44.1 / 50.6 A
Power supply wire gauge	6 AWG
Conductor insulation rating	194°F / 90 °C
440V 3PH 60Hz / 480V 3PH 60Hz *	
Rated power consumption	16.3 / 19.3 kW
Rated current	21.4 / 23.3 A
Power supply wire gauge	8 AWG
Conductor insulation rating	194°F / 90 °C
When using the ConvoSmoke option, the only available voltage options are:	
208V 3PH 60Hz *	
Rated power consumption	15.9 kW
Rated current	44.1 A
Power supply wire gauge	6 AWG
Conductor insulation rating	194°F / 90 °C
240V 3PH 60Hz *	
Rated power consumption	21.0 kW
Rated current	50.6 A
Power supply wire gauge	6 AWG
Conductor insulation rating	194°F / 90 °C

\* Prepared for connection to an energy optimizing system.



# Water

# Emissions

#### Water connection

Water supply	
Water supply	Two hoses 1/2" inner diameter with one side 3/4" GHT-F to 3/4" BST The unit is designed for a permanent hookup to the water supply that uses a connecting hose with a minimum diameter of 1/2".
Flow pressure	22 - 87 psi / 1.5 - 6 bar
Drain	
Drain version	Naturally ventilated pipe to open pan or drain/channel
Туре	2" inside diameter (comes elbow- shaped as standard)
Slope for drainpipe	min. 3.5% (2°)

### Water quality

Water connection A* for wa	ter injection
General requirements	Drinking water, typically treated water (install a water treatment system if necessary)
TDS	70 - 125 ppm
Hardness	70 - 125 ppm (4 - 7 gpg)
Water connection B* for cle	aning, recoil hand shower
General requirements	Drinking water, typically untreated water
TDS	70 - 360 ppm
Hardness	70 - 360 ppm (4 - 21 gpg)
Water connections A, B*	
pH value	6.5 - 8.5
Cl <sup>-</sup> (chloride)	max. 60 ppm
Cl <sub>2</sub> (free chlorine)	max. 0.2 ppm
SO <sub>4</sub> <sup>2-</sup> (sulfate)	max. 150 ppm
Fe (iron)	max. 0.1 ppm
SiO <sub>2</sub> (silica)	max. 13 ppm
NH <sub>2</sub> Cl (monochloramine)	max. 0.2 ppm
Temperature	max. 104°F / max. 40°C

\* Please refer to the connection points diagram, p. 2.

NOTICE: The owner/operator/purchaser must ensure that the water quality requirements are met. Otherwise the unit warranty is void.

### Water consumption

Water connection A*	
Average consumption for cooking	1.1 gph
Required flow rate	0.2 gpm
Water connections A, B	
Average consumption for cooking**	1.7 gph
Required flow rate	4.0 gpm

\* Values intended as guide for specifying the water treatment system.

\*\* Incl. water required for cooling the wastewater.

NOTICE: See connection positions diagram, p. 2.

# Emissions

Heat loss	
Latent	2700 BTU/h
Sensible	3400 BTU/h
Drain temperature	max. 140°F / 60°C
Decibel rating	max. 70 dBA



## ACCESSORIES

(For more detailed information, please refer to the Accessories brochure.)

# Stacking kit

Combination allowed	6.10 on 10.10
If combining two electrical unit	ts
Select the "stacking kit for Con	votherm 4 electrical units"
If combining one electrical uni	t and one gas unit in a stacking kit
Select the "stacking kit for Con	votherm 4 electrical units" if:
Bottom combi oven	EB/ES
Top combi oven	GB/GS
Select the "stacking kit for Con	votherm 4 gas units" if:
Bottom combi oven	GB/GS
Top combi oven	EB/ES

# Equipment stand

Standard support surface height 26.38"

# ACCESSORIES BY PARTNERS

# ConvoVent 4 condensation hood by Halton\*

Electrical supply	
Rated voltage	120V 1PH 60Hz
Rated power consumption	72 - 348 W
Rated current	0.6 - 2.9 A
Power supply wire gauge	AWG 14
Plug (preinstalled)	NEMA 5-15
Plug (preinstalled) Dimensions without packaging	NEMA 5-15
0.4	NEMA 5-15 34.6 x 12.7 x 41.7 "
Dimensions without packaging	
Dimensions without packaging Width x height x depth	34.6 x 12.7 x 41.7 "

\* Special condensation hoods are available for stacking kits.

\*\*Depends on the type of exhaust system and the ceiling's characteristics.

