

# Robatayaki with elevating system RM SE 80



## **FEATURES**

# WHAT IS A ROBATAYAKI?

Inspired by the centuries-old Japanese style of cooking Robatayaki, or often known as Robata, we have created the new Mibrasa® Robatayaki.

A multi-tier open charcoal grill equipped with accessories to perform a range of cooking techniques using grills, Teppanyaki hot plates or skewers. Robata grilling lends to an array of foods from meat, fish, seafood and vegetables, imparting light smoky aromas and flavors we seek in grill cooking.

Originating from the Japanese tea ceremony, which overtime found its way to the north Japanese fishermen utilizing this method to keep food hot while out at sea for long periods. The evolution of the Robatayaki has brought it into the modern kitchen, where chefs prepare the food and display their showmanship in front of diners allowing them to take part in the entire cooking experience.

#### QUALITY AND CONSTRUCTION

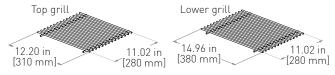
The Mibrasa® Robatayaki is manufactured with steels of the latest technology following the most rigorous quality controls.

# **TECHNICAL INFORMATION**

Fire up time <sup>1</sup>	30 min-average	
Casking toppopulation	482 °F	
Cooking temperature	250 °C	
Initial charcoal load <sup>1</sup>	9 lb	
initiat charcoat toad.	4 kg	
Charcoal load duration <sup>2</sup>	5 h	
	2.4 hp	
Equivalent power*	1.8 kW	
Exhaust rate	183 gal/s	
Exnaust rate	2500 m³/h	
	31.50 in	
Installation height*	800 mm	
Max. no. grills/level	2	
Nat waisht3	262 lb	
Net weight <sup>3</sup>	119 kg	

\*Approximate data
1. Consult instruction manual
2. Will vary depending on quality of charcoal
3. Weight with accessories included

#### **GRILL DIMENSIONS**



# **INCLUDED ACCESSORIES**

- Top grill (2) [RTG]
- Lower grill (2) [RLG]
- Support bars (4)
- Ember poker [PK]
- Ash shovel [PALA]
- Mibrasa tongs [TG]
- Grill brush [CEP]
- Mibrasa Ecofire firelighters [FL]

### OPTIONAL ACCESSORIES

- Top mesh grill [TGM]
- Lower mesh grill [LGM]
- Flat top Teppanyaki griddle [FTTG]
- Perforated Teppanyaki griddle [PTG]
- Espeto kit [KITESPRM80]
- Gastronorm kit holder [SGN80]
- Robatayaki stand [S80]
- Robatayaki drop-leaf stand [DLS80]
- Lid for end of service [TAPARM80]

Specifications and design are subject to change without notice.

#### **QUALITY GUARANTEE**









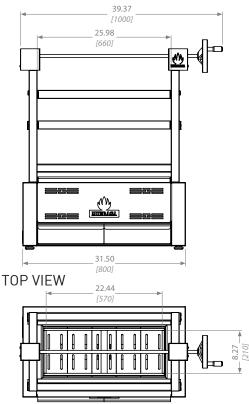


#### MIBRASA® USA Corp.

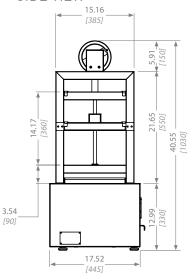


# Robatayaki with elevating system RM SE 80

## FRONT VIEW



#### SIDE VIEW



# RM SE (Mibrasa Robatayaki with elevating system)

With an incorporated elevating system, designed and patented by Mibrasa® enabling height adjustments between the grill and hot coals to provide the chef with total control allowing them to cook with more efficiency.

# **GRILL TYPES**

Grill



Mesh grill



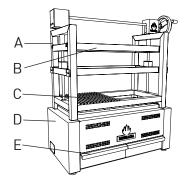
Flat top Teppanyaki griddle

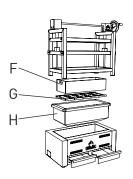


Perforated Teppanyaki griddle



# Dimensions in inches and [mm]





А	SE Structure
В	SE Support bars
С	Grill
D	Main body
Е	Ash collector
F	Burning pit
G	Charcoal grids
Н	Interior body

# **SHIPMENT**

- Crated weight: 370 lb [168 kg]
- Crated size (WxDxH):
   43.3 x 21.6 x 47.2 in
   [1100 x 550 x 1200 mm]

Revit drawings available on request at usa@mibrasa.com

#### Installation guidelines and safety standards

Clearances to combustible constructions

- Combustible floor protection dimensions:
- a. 30 in [762 mm] to each side of the Robatayaki
- b. 36 in [914 mm] in front of Robatayaki
- a. Unit to backwall = 18 in [457 mm]
- b. Unit to sidewalls = 28 in [711 mm]
- The workspace for the chef should be 27.56 in [700 mm] from the front of the Robatayaki.
- A lifting device should be used whenever possible to lift the Robatayaki and place on the countertop/stand.

For further information, please consult the instruction manual.

Specifications and design are subject to change without notice.