

## **ARCHITECTURAL ICON 8**

Ambient (Unheated) Air Curtain
Data Sheet

Recommended for Mounting Heights to 8' (environmental separation) and 7' (insect control)

#### STANDARD CONSTRUCTION

- 8 1/4" high x 16" deep
- 1/5 hp motor(s) ten speeds
- Factory installed Intelliswitch™ digital controller
- Clear satin anodized aluminum exterior
- Wall or Top Mounting
- High efficiency, low noise, articulating, three vane, Pro-V Nozzle
- Filter (washable)

#### **OPTIONS**

- 1/5 hp EC motor(s) ten speeds
- · Custom Color or Stainless
- · Rear cover for top mounting to conceal fasteners
- Berner AIR™ (smart controller & app, includes BACnet)

Energy Codes ASHRAE 90.1-2019, IECC 2018, and ASHRAE 189.1 vestibule exception validated by AMCA certification.

Refer to Velocity Projection Chart below for information.



Berner International certifies that the air curtains shown herein are licensed to bear the AMCA Seal. The ratings shown are based on tests and procedures performed in accordance with AMCA Publication 211 and comply with the requirements of the AMCA Certified Ratings Program. Rated data shown is for base (unheated) units. The AMCA Certified Ratings Seal applies to airflow rate, average outlet velocity, outlet velocity uniformity, velocity projection and power rating at free delivery only.

5 Year Limited Warranty









MODEL	Nozzle Width (in)	Max Vel. at Nozzle (fpm)	Avg. Outlet Vel. (fpm)	Air Volume (cfm)	Outlet Vel. Uniformity	Power Rating (kW)	Motor(s) @ hp	Net Wt. (lbs)	
AI08-E-1036A	36.00	2,308	1,758	989	85%	0.21	1 @ 1/5	48	
AI08-E-1042A	42.00	2,425	1,778	1,167	83%	0.24	1 @ 1/5	53	
AI08-E-1048A	48.00	2,417	1,827	1,370	80%	0.26	1 @ 1/5	58	
AI08-E-1060A	59.00	2,276	1,827	1,684	81%	0.33	1 @ 1/5	69	
AI08-E-1072A	72.00	2,185	1,648	1,854	84%	0.35	1 @ 1/5	79	
AI08-E-2084A	84.00	2,425	1,778	2,334	83%	0.47	2 @ 1/5	106	
AI08-E-2096A	96.00	2,417	1,827	2,740	80%	0.53	2 @ 1/5	116	
AI08-E-2108A	108.00	2,417	1,810	3,054	80%	0.60	2 @ 1/5	127	
AI08-E-2120A	118.00	2,276	1,827	3,368	81%	0.67	2 @ 1/5	138	

See sheets EP-280E-AC & EP-280E-EC for amp draws/total load requirements. 600/3/60 power supply includes transformer housing, See drawing Al08-E-AMB-600

NOTE: Operation of standard motor (AC) at 50Hz will generate a 17% reduction in performance; no reduction for optional EC motors.

## MODEL NUMBER CONFIGURATION

AI08-E-1 036 A A-AC-WCA -SS

				~ <del>/ `</del>					
Series	Version	# of Motors	<b>Opening Width</b>	Heat	Voltage	<b>Motor Type</b>			ı
AI08	Е	1, 2	036" - 120"  A=Ambient  A = 120/1/60*  B = 208/1/60  J = 240/1/60			AC= Standard Motor EC= Optional Motor	Opt. Control  WCA= Berner  AIR™  smart control	Opt. Cabinet Finish SS=Stainless Steel CC=Custom Color	
					A-XI = 600/3/60 †		for Standard	offering, leave options (C	)pt.) blank
					<b>EC motors only</b> W = 277/1/60				

\*Suitable for 50 Hz † Add 5" for transformer housing

Sound level measured 10' (3m) from the unit in free field:

1 motor: Min./Max. Speed: 49/55 dBA 2 motors: Min./Max. Speed: 52/58 dBA

Sound data is not AMCA certified.

VELOCITY PROJECTION: Model Al08-E-1036A								
Distance from Nozzle (in)	40	80	120					
Core Velocity (fpm)	874	766	576					
Uniformity (%)	90%	88%	87%					

ASHRAE 90.1-2019 vestibule exception requires, "a jet velocity of not less than 6.6 feet per second (400 fpm; 2.0 m/s) at 6.0 in (15 cm) above the floor."

Berner reserves the right to alter specifications without prior notice.



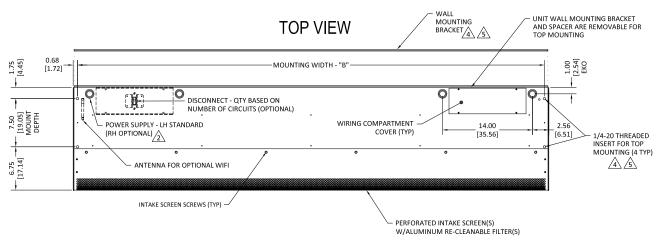
# **ARCHITECTURAL ICON 8 - AC MOTORS**

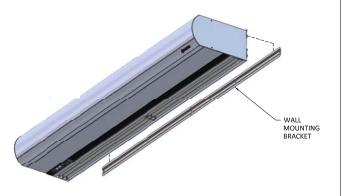
Ambient (Unheated) Air Curtain Electrical Performance Sheet

	ı			i i			1 1		
		120/1/60 (voltage code A) MOTOR AMP DRAW = 3.4 each			208/1/60 (voltage code B) MOTOR AMP DRAW = 1.7 each			240/1/60 (voltage code J) or 220/1/50 (voltage code V) MOTOR AMP DRAW = 1.7 each	
MODEL	# CKTS	AMPS PER CIRCUIT	BREAKER RATING PER CIRCUIT	# CKTS	AMPS PER CIRCUIT	BREAKER RATING PER CIRCUIT	# CKTS	AMPS PER CIRCUIT	BREAKER RATING PER CIRCUIT
AI08-E-1036A AI08-E-1042A AI08-E-1048A AI08-E-1060A AI08-E-1072A	1	3.4	15	1	1.7	15	1	1.7	15
AI08-E-2084A AI08-E-2096A AI08-E-2108A AI08-E-2120A	1	6.8	15	1	3.4	15	1	3.4	15
600/3/60 (voltage code A-XI) XFMR 600/120 0.5kVA per MTR @0.8 each MOTOR AMP DRAW = 3.4 each @ 120V				* Consult I 277/1/60 (volta MOTOR AMP DE	ge code W)				
MODEL	# CKTS	AMPS PER CIRCUIT	BREAKER RATING PER CIRCUIT	# CKTS	AMPS PER CIRCUIT	BREAKER RATING PER CIRCUIT			
AI08-E-1036A AI08-E-1042A AI08-E-1048A AI08-E-1060A AI08-E-1072A	1	0.8	18		·	*			
AI08-E-2084A AI08-E-2096A AI08-E-2108A AI08-E-21204	1	1.6	15	*	*	•			

Berner reserves the right to alter specifications without prior notice.

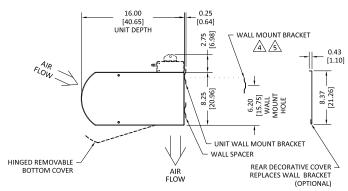
# AIO8-E AMBIENT [UNHEATED] SYSTEM: 120 - 277V

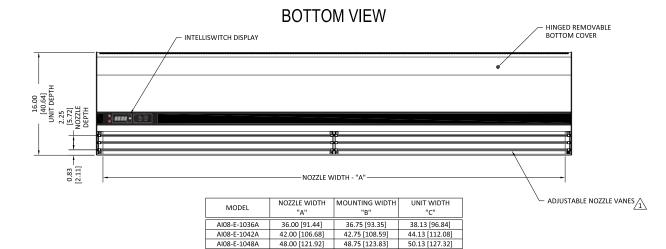




**END VIEW** 

# FRONT VIEW 19.051 19





59.75 [151.76]

72.75 [ 184.79]

84.75 [215.27]

96.75 [245.75]

108.75 [276.23]

118.75 [301.63]

61.13 [155.26]

74.13 [188.28]

86.13 [218.76]

98.13 [249.24]

110.13 [279.72]

120.13 [305.12]

59.00 [149.86]

72.00 [182.88]

84.00 [213.36]

96.00 [243.84]

108.00 [274.32]

118.00 [299.72]

AI08-E-1060A

AI08-E-1072A

AI08-E-2084A

AI08-E-2096A

AI08-E-2108A

AI08-E-2120A

### **NOTES:**

AIR CURTAIN MUST BE INSTALLED SO AIR STREAM IS NOT OBSTRUCTED WHEN DEFLECTED 20° TO EITHER SIDE OF G.

2 ELECTRICAL CONNECTIONS TO BE FLEXIBLE.

3 FIELD VERIFY DIMENSIONS

ANCHORS TO SUPPORTING STRUCTURE BY OTHERS.

ADEQUACY OF SUPPORTING STRUCTURE IS TO BE VERIFIED BY A PROFESSIONAL STRUCTURAL ENGINEER.

THE LAST CHARACTER IN THE MODEL NUMBER – "A" DESIGNATES AMBIENT (UNHEATED) UNIT.

DIMENSIONS IN INCHES [CENTIMETERS].

 PROJECT
 REV

 LOCATION
 ARCHITECT

 ENGINEER

 DWG. NO.
 Al08-E-AMB-120
 TITLE:
 BERNER INTERNATIONAL CORP.

 BY
 D.Johnson
 MODEL AIO8-E AIR CURTAIN 120 - 277V AMBIENT (UNHEATED) SYSTEM

 REPLACES
 BERNER INTERNATIONAL CORP.

SHEET 1 OF 1