

Project		
AIA #	SIS#	
Item #	Quantity	C.S.I. Section 114000

# **R-Series**

Dual Temp Refrig./Frzr. Reach-In Model N-Width, 32" Deep, Self-Contained











This unit is listed to the applicable UL, CSA and NSF Standards by an approved NRTL. Consult the factory or unit's data plate for approval

## **AVAILABLE CONFIGURATIONS**

**R-Series Models** RDT232NUT-FHS Door(s)

Full Height Solid RDT232NUT-HHS Half Height Solid

- GUARANTEED FOR LIFE CAM-LIFT HINGES
- GUARANTEED FOR LIFE HORIZONTAL WORK FLOW DOOR HANDLES (SOLID DOORS ONLY)

# STANDARD PRODUCT FEATURES

- Freezer in Right Section, Refrigerator in Left Section
- Traulsen's Smart Control with LED Display
- Stainless Steel Exterior & Interior
- Balanced, Self-Contained Dual Refrigeration Systems Using R-450A & R-448A
- Full or Half-Height Stainless Steel Doors with Locks
- Self-Closing Doors with Stay Open Feature at 120 Degrees
- Standard Door Hinging: 232N = Left/Right (other hingings available)
- Automatically Activated LED Lights
- Stainless Steel Breaker Caps
- Three (3) Adjustable, Coated Wire Shelves per Section, Supported on Shelf Pins (factory installed)
- Automatic Non-Electric Condensate Evaporator
- Magnetic Snap-In EZ-Clean Door Gaskets
- Gasket-Protecting Raised Door Liners
- Thermostatic Expansion Valve Metering Device
- Stainless Steel One-Piece Louver Assembly
- 9' Cord & Plug Attached
- Set of (4) 6" High Adjustable Stainless Steel Legs

## **ACCESSORIES & OPTIONS**

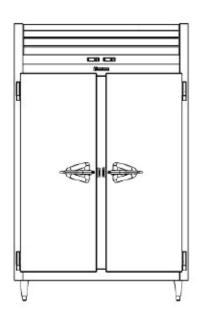
- Stainless Steel Finished Back with Rear Louvers
- Rehinging Feature for Doors
- #1 Type Trayslides to Accommodate either (1) 18" x 26" or (2) 14" x 18" Sheet Pans
- #4 Type Trayslides to Accommodate 18 to 19 Levels for 18" x 26" Pans
- Universal Type Trayslides to Accommodate Either (1) 18" x 26", (2) 14" x 18" Sheet Pans, or (2) 12" x 20" Steam Table Pans
- Additional Coated Wire or Optional Stainless Steel Shelves
- Stainless Steel Banking Strip
- EZ-Change Interiors (#1, universals, universal heavy-duty, trayslides & shelves)
- EZ-Open Foot Pedals (full height doors only)
- Locking Hasps (padlocks supplied by others)
- Export 220-240/50/1 Voltage
- 208-230/115/60/1 Voltage in Lieu of Standard 115/60/1
- Kool Klad Exterior Laminate Decor (consult factory)
- Set of (4) 41/8" or 6" High Casters in Lieu of Legs
- 6" Stainless Steel Flanged Legs
- Other Support Options: 41/2" High Base or 6" High Kickplate (for use with standard legs)
- Relocate Freezer Compartment
- Clear Glass Doors in Place of Solid Refrigerator Doors
- Heat Shield
- Contact Factory for Prison/Correctional Facility Options

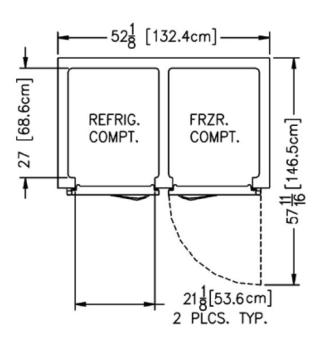
Approved by	Date	Approved by	Date
11 /		11 /	

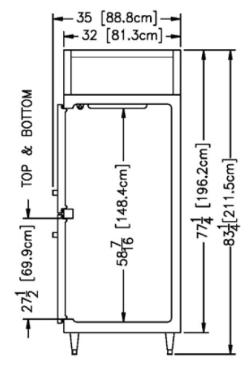


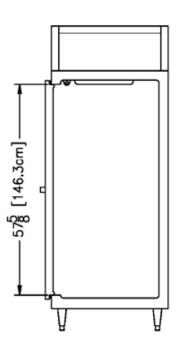
# **MODEL**

RDT232NUT-HHS, RDT232NUT-FHS









CAD and/or Revit Files Available

https://traulsen.kclcad.com/





#### MODEL

# RDT232NUT-HHS, RDT232NUT-FHS

MODELS	RDT232NUT	
DIMENSIONAL DATA		
Net capacity total cu. ft.	42.26 (1196.7 cu l)	
Net capacity refrig. cu. ft.	21.13 (598.34 cu l)	
Net capacity freezer cu. ft.	21.13 (598.34 cu l)	
Length - overall in.	52 <sup>1</sup> / <sub>8</sub> " (132.4 cm)	
Depth - overall in.	35" (88.8 cm)	
Depth - over body in.	32" (81.3 cm)	
Depth - door open 90° in.	57 <sup>11</sup> / <sub>16</sub> " (146.5 cm)	
Clear door width in.	21 <sup>1</sup> / <sub>8</sub> " (53.6 cm)	
Clear half-door height in.	27 ½" (69.9 cm)	
Clear full-door height in.	57 <sup>5</sup> /8" (146.3 cm)	
Height - overall on 6" legs²	83 ¹/₄" (211.5 cm)	
No. Standard Shelves	6	
Shelf area total sq. ft. <sup>3</sup>	24.22 (2.25 sq. m)	
Shelf area refrigerator sq. ft. <sup>3</sup>	12.11 (1.13 sq. m)	
Shelf area freezer sq. ft. <sup>3</sup>	12.11 (1.13 sq. m)	
ELECTRICAL DATA		
Voltage   Plug	115/60/1   NEMA 5-20P	
Full Load Amperes   MDEC <sup>4</sup>	15.4   8.02 kWh/Day	
REFRIGERATION DATA		
Refrigerant - Refrigerator	R-450A	
Refrigerant Charge Amount oz.	14 (396.9 g)	
Refrigerant - Freezer	R-448A	
Refrigerant Charge Amount oz.	13 (368.5 g)	
BTU/HR   H.P. 1 - Refrigerator	2240   1/3 HP	
BTU/HR   H.P. <sup>1</sup> - Freezer	1930   1/2 HP	
SHIPPING DATA		
Length - Crated in.	62" (157.5 cm)	
Width - Crated in.	42" (106.7 cm)	
Height - Crated in.	85" (215.9 cm)	
Volume - Crated cu. ft.	128.09 (3627.1 cu l)	
Weight - Crated lbs.	817 (370.6 kg)	

NOTES: Figures in parentheses reflect metric equivalents.

- Based on a 90°F ambient and 20°F evaporator for the refrigerated section & a 90°F ambient and -20°F evaporator for the freezer section.
- 2. 12" Top clearance preferred for optimum performance & service access.
- Area of standard shelp compliment only, does not include storage area of additional shelves or available on cabinet bottom.
- 4. MDEC = Maximum Daily Energy Consumption

## **EQUIPMENT SPECIFICATIONS**

#### CONSTRUCTION, HARDWARE, INSULATION

Cabinet exterior front, one piece sides, louver assembly & door is constructed of heavy gauge stainless steel with #4 finish. Cabinet interior & door liners are also constructed of stainless steel. The exterior cabinet top, back & bottom are constructed of heavy gauge galvanized steel. A set of four (4) adjustable 6" high stainless steel legs are included.

Doors are equipped with a gasket-protecting metal door pan, removable plug cylinder locks & guaranteed for life cam-lift, gravity action, self-closing metal, glide hinges with stay open feature at 120 degrees. Hinges include a switch to automatically activate the interior LED lighting. Guaranteed for life, work flow door handles are mounted horizontally over recess in doors which limit protrusion from door face into aisleways. Doors have seamless, polished metal corners.

Gasket profile & EZ-Clean material simplify cleaning & increase overall gasket life. Anti-condensate heaters are located behind the door opening. Both the cabinet & door is insulated with an average of 2" thick high density, non-CFC, foamed in place polyurethane.

#### **SELF-CONTAINED REFRIGERATION SYSTEM**

A top-mounted, self-contained, balanced refrigeration system using environmentally friendly, non-flammable R-450A & R-448A refrigerants is conveniently located behind the one piece louver assembly. These models feature an easy to clean front facing condenser, thermostatic expansion valve, air cooled hermetic compressor, large, high humidity evaporator coil. A 9' cord & plug is provided standard. Standard operating temperatures are 34-38°F for the refrigerator compartment & -5 to 0°F for the freezer compartment (capable of -10°F in up to 100°F ambient).

#### CONTROL

Traulsen's Smart Control features advanced control algorithms & sophisticated diagnostic capabilities to optimize performance. Utilizing Smart Sensors, it adapts the operation of the refrigeration system to a variety of environments & usage patterns. The Smart Control also offers a complete set of visual alarms designed to alert the user to critical events such as power outages or a prolonged door opening. In the event of an alarm, a dedicated Alarm LED will illuminate, informing the user of the critical event and duration.

#### INTERIOR

Standard interior arrangements include three (3) coated wire shelves per section, mounted on shelf pins. Shelves are full-width & do not have any large gaps between them requiring the use of "bridge" or "junior" shelves. Recommended load limit per shelf should not exceed 225 lbs. Optional tray slides may be purchased in combination with, or in lieu of these. Interior arrangements are factory-installed & EZ-Change interior slides (only) are field installed.

#### WARRANTY

Both a six year parts and labor warranty and a seven year compressor warranty (self-contained models only) are provided standard.

When ordering please specify: Voltage, Hinging, and Options.

Equipped with one NEMA 5-20P Plug

